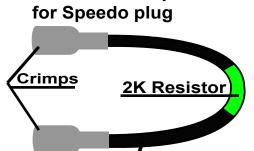
RVF400 NC35 Resistor Mod Instructions



2K resistor loop

Wire soldered on to each leg/end of the resistor then covered in heatshrink for extra protection

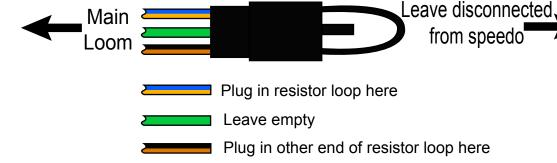
2K resistor loop for CDI/ECU



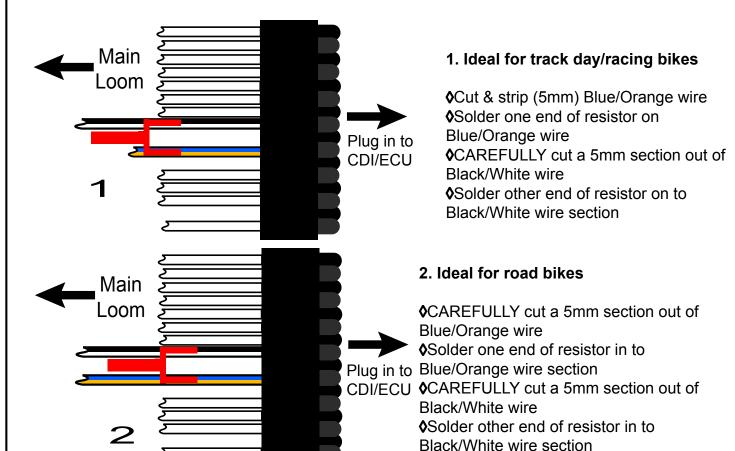
Wire soldered on to each leg/end of the resistor then covered in heatshrink for extra protection

You will need:
2K Metal Film Resistor
2" long x 3mm Heatshrink
2 crimps unshielded
crimp tool
Soldering iron
solder
flux
sharp blade
cutter pliers
Patience!





NC35 Resistor mod at CDI/ECU



◊Unplug connector from speedo